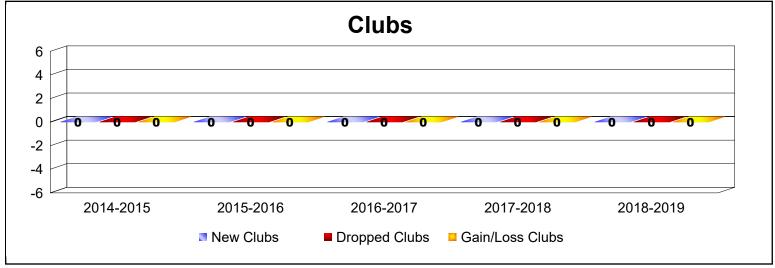
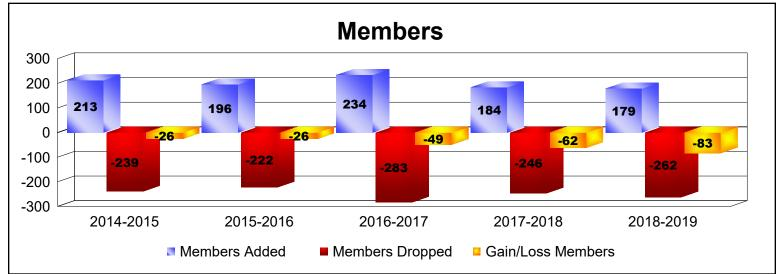
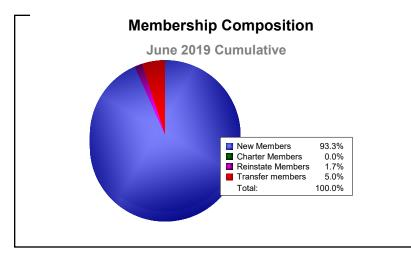
District 101 S

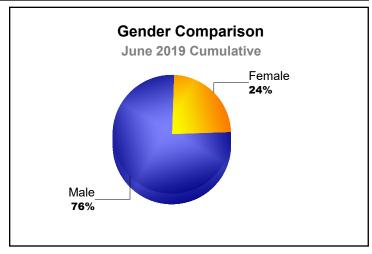
As of June 2019 Cumulative

Year	New Clubs	Dropped Clubs	Gain/ Loss Clubs	New Members	Charter Members	Reinstate Members	Transfer Members	Total Member Added	Total Members Dropped	Gain/ Loss Members
2014-2015	0	0	0	196	1	8	8	213	-239	-26
2015-2016	0	0	0	187	2	1	6	196	-222	-26
2016-2017	0	0	0	222	0	1	11	234	-283	-49
2017-2018	0	0	0	166	1	9	8	184	-246	-62
2018-2019	0	0	0	167	0	3	9	179	-262	-83
Average	0	0	0	188	1	4	8	201	-250	-49









MBR0065 Page 1 of 1 10/23/2019 1:29:21PM